## Removing and installing/replacing 64 51 510 evaporator (Z3 roaster, Z3 coupé)

Air conditioner drained, refer to 64 50 009

Unfasten screws and remove pipes.

Installation: **Replace O-rings** 


R64 0192 Unscrew holder (1). Unfasten screw (2) and slide pipes upwards with pressure plate Installation:


Loosen screws and take off cover.


**Replace O-rings** 

RA Removing and installing/replacing evaporator (Z3 roaster, Z3 coupé) Issue status (12/2002) Valid only until next CD is issued









Pull out evaporator.

## Installation:

Replace O-rings

After installation evacuate, fill and check air-conditioning system for leaks.

Unfasten screws and fit expansion valve.

## Installation:

Replace O-rings

